# Aesthetic Treatment Needs for Buccally Displaced Canines in Orthodontics

Palwasha Gul<sup>1</sup>,Syed Suleman Shah<sup>2</sup>, Tahira Hussain<sup>3</sup>

1 Department of Orthodontics, Sardar Begum Dental College, Peshawar

2 Department of Orthodontics, Khyber College of Dentistry, Peshawar

3 Department of Orthodontics, Bacha Khan College of Dentistry, Mardan

# Abstract

**Background and Objectives:** Aesthetic and related psychosocial impairment are the major ill effects of malocclusion. Many studies have concluded that aesthetics, especially alignment of the visible anterior teeth, is often a main motivating factor for see king orthodontic treatment. The objective of the study was to assess the aesthetic treatment need of orthodontic patients with buccally displaced maxillary canines using the "Aesthetic Component of Index of Orthodontic Treatment Need (AC-IOTN)".

**Methodology:** We recruited 158 subjects at Khyber College of Dentistry (KCD), with a chronological age range of 12 to 30 years. Age, gender, aesthetic grade and category of treatment need were noted for all the patients. Version 20.0 of the Statistical Package for Social Sciences was used to enter and analyze the data.

**Results:** Our sample consisted of 71 (44.9%) males and 87 (55.1%) females. The mean age of the overall sample was  $18.51 \pm 4.2$  years. There were 82 (51.9%) patients in the "no or little need" category, 25 (15.8%) patients in the "mod erate" treatment need category, and 51 (32.8%) patients in the "definite" treatment need category, where most of the patients had a grade 8 need on IOTN-AC.

**Conclusion:** On aesthetic need, majority of patients in definite treatment need category fell in the grade 8. Therefore it can be concluded that buccally displaced canine is one of the primary motivating factors for people to seek orthodontic treatment.

**Keywords:** Aesthetic component, Index of orthodontic treatment need, buccally displaced canines. **Introduction:** 

A esthetic and related psychosocial impairment are the major ill effects of malocclusion.<sup>1</sup> Factors motivating adolescents to seek orthodontic treatment are complex, but many studies conducted in this field have concluded that aesthetics—especially alignment of the visible anterior teeth—often is a main motivating factor.<sup>2,3,4,5</sup>

The permanent canines are the foundation of an aesthetic smile and functional occlusion.<sup>6</sup> The normal position for the eruption of a buccally displaced canine (BDC) is buccal to the general line of the dental arch<sup>7</sup>, and are commonly seen in practice.<sup>8</sup> Factors that interfere with the development and eruption of canines have serious consequences on aesthetics, function and stability of the stomatognathic system.<sup>6</sup> Since the buccal displacement of canines is visually obvious to a casual observer, it motivates patients to seek treatment<sup>7</sup>, with the desire to optimize their appearance.<sup>9</sup> The increasing global demand for orthodontic care necessitates the development of methods and tools to assess and grade malocclusion<sup>10</sup>, and ascertain treatment need.<sup>11</sup> The Index of orthodontic treatment need (IOTN) determines treatment needs, and helps both the dentist to determine the costs of treatment.<sup>12</sup>

It consists of two separate components: Dental Health

Component (DHC) and Aesthetic Component (AC). AC considers the aesthetic impairment brought on by malocclusion.<sup>13,14</sup>

Corresponding Author Syed Suleman Shah

Department of Orthodontics, Khyber College of Dentistry, Peshawar. Email: syedsulemandr@gmail.com Received: February 08, 2021 Revised: April 02, 2021 Accepted June 01, 2021 DOI: https://doi.org/10.52442/jrcd.v3i2.63 The AC is made up of a graded scale that indicates various levels of declining dental aesthetics using a set of ten colored photographs of anterior teeth, numbered 1-10. Photograph 1 represents the most attractive and photograph 10 represents the least attractive arrangement of teeth.<sup>15</sup>

Canine is a tooth of prime importance in smile, aesthetics, function and support to the upper lip, therefore assessing the treatment need for a displaced canine could help in prioritizing its treatment. The aim of this study was to estimate orthodontic treatment need for the buccally displaced canines, using the aesthetic component of the IOTN.

#### Methodology:

We conducted a cross-sectional study in the department of Orthodontics at Khyber College of Dentistry (KCD), Peshawar. Ethical clearance was obtained from ethical review committee. The Study duration was six months from June 2020 to December 2020. Sample consisted of 158 consecutive out-patients visiting the Orthodontics department. A written informed consent was taken from each patient.

Inclusion criteria were:

- Patients 12-30 years of age
- Normal crown morphology
- Permanent dentition
- Exclusion criteria were:
- Patients having supernumerary teeth
- Patients having missing teeth except third molars
- · Patients with craniofacial syndromes/anomalies
- Previous orthodontic/orthopedic treatment

Each patient was seated in the natural head position (NHP) in a dental chair. Lips of the patient were retracted with a selfretaining lip retractor. The patient was asked to close on his/her back teeth. The operator then positioned him/her-self in front of the patient at the foot end and evaluate the frontal view of the anterior teeth under the dental light. The patients were graded from its intra-oral front view for AC of IOTN (Fig. 1), according to the ten-grade scale. Age, gender, grade and category were noted for all the patients in the proforma. Three categories of treatment need were scored as:

- AC grades 1-4, represented no or little need for treatment category
- AC grades 5-7, represented moderate or borderline need for treatment category
- AC grades 8-10, represented definite need for orthodontic treatment category

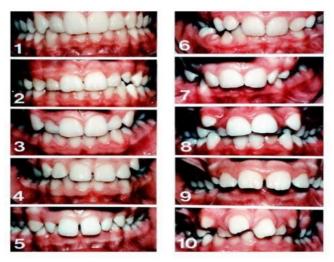


Fig. 1: The 10 grade photographical scale of AC

Data was analyzed using Statistical Package for Social Sciences (SPSS version 20.0). Mean±SD was calculated for the quantitative variables like age. For categorical data like gender and categories on IOTN, frequencies and percentages were computed.

## **Results:**

The study sample consisted of 158 subjects with a chronological age range of 12 to 30 years. Mean age calculated for the overall sample was  $18.51 \pm 4.2$  years (Table 1).

**Table 1:** Age of the patients in a sample

AGE	Sample (N)	Minim um	Maximum	Mean	Std. Deviation
	158	12	30	18.51	4.221

Age distribution of the sample is shown in Fig 2 in the form of a graph and the distribution of the study participants according the "AC grade" of their treatment need is given in Table 2.

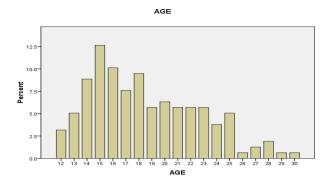


Fig 2: Age distribution of sample

Table 2: Distribution of Aesthetic Component in sample

Treatment need	No. of patients	Percentage
No Or Little Treatment Need (Grade 1-4)	82	51.9%
Moderate Treatment Need (Grade 5-7)	25	15.8%
Definite Treatment Need (Grade 8-10)	51	32.8%
Total	158	100

#### Distribution of grades for aesthetic component (AC) were 24

(15.2%) AC grade 1, 12 (7.6%) AC grade 2, 30 (19%) AC grade 3, 17 (10.8%) AC grade 4, 5 (3.2%) AC grade 5, 9 (5.7%) AC grade 6, 10 (6.3%) AC grade 7, 45 (28.5%) AC grade 8, 5 (3.2%) AC grade 9, 1(0.6%) AC grade 10. In the category of definite treatment need (grade 8-10), most of the patients

occupied grade 8 and minimum were in grade 10. (Figure 3)

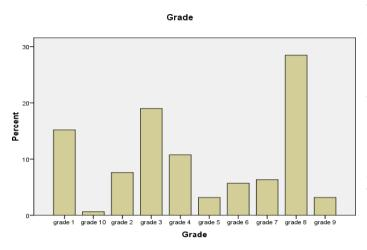


Fig 3: This graph shows the treatment need grades according to the Aesthetic component of IOTN

### Discussion

The mismatch between the treatment demand, patient burden and availability of resources requires orthodontic treatment to be categorized according to the treatment need. Where there are limited resources, priority should be given to the patients with definite treatment need. Therefore categorization is important for the estimation of real treatment need of the population, a fact that needs to be taken into account especially when the resources are limited.

The study used the aesthetic component of Index of Orthodontic treatment need (IOTN) to find the orthodontic treatment need. IOTN has been commonly used both locally and internationally, thus allowing comparison of our study results with those conducted in other populations.

#### References

- Borzabadi-Farahani A, Borzabadi-Farahani A. Agreement between the index of complexity, outcome, and need and the dental and aesthetic components of the index of orthodontic treatment need. Am J Orthod Dentofacial Orthop 2011;140:233-8.
- Samsonyanová L, Broukal Z. A systematic review of individual motivational factors in orthodontic treatment: facial attractiveness as the main motivational factor in orthodontic treatment. Int J Dent. 2014;2014:938274.
- Mahajan M. Evaluation of different motivational factors for seeking orthodontic treatment: The patients' and parents' response. J Dent Allied Sci 2018;7(2):55-9
- Laothong W, Cheng HC. Comparison of factors affecting orthodontic treatment motivation of Taiwanese and Thai patients in two hospitals. J Dent Sci. 2017;12(4):396-404.
- Singh V, Hamdan A, Rock P. The perception of dental aesthetics and orthodontic treatment need by 10- to 11-year-

In our study, we assessed treatment need of the orthodontic patients on the aesthetic basis. In definite treatment need category of AC, malocclusions with buccally displaced maxillary canines fall in grade 8. Although grade 9 and 10 are more severe

malocclusions but buccally displaced canines are more common and readily visible so pose a greater aesthetic concern.

In the present study, in the category of definite treatment need (grade 8-10), most of the patients occupied grade 8 and minimum were in grade 10.

In a local study conducted by Zahid S and Bashir U, distribution of grading for the definite treatment need category of AC was 77 (18.7%) in AC 8, 41 (10%) in AC 9 and 52 (12.6%) in AC 10.<sup>16</sup> Their results were consistent with ours and shows greater no. of patients in the grade 8. Likewise, In a study conducted in Turkey, "Grade 8" was predominantly found among the orthodontic patients in a "definite" treatment need category.<sup>17</sup> Similar findings have been reported by other studies conducted by Soni S et al. 2011 and Shrestha S et al. 2012 respectively.<sup>18,19</sup>

In another study conducted by Otuyemi et al, the grade 8 was dominant in definite treatment need category of IOTN. Their results were also consistent with the results of our study.<sup>20</sup>

# Limitation

Our study had a limitation that we subjectively assessed malocclusion on the basis of aesthetic treatment need. Malocclusion should be categorized on the basis of aesthetics as well as dental factors for a more objective assessment of the orthodontic treatment need.

## Conclusion

On aesthetic component of IOTN, the majority of patients fell in the grade 8 of the definite treatment need category. Therefore it can be concluded that buccally displaced maxillary canines is one of the primary reasons for the patients to seek orthodontic treatment.

## CONFLICT OF INTEREST: None FUNDING SOURCES: None

old children. European Journal of Orthodontics 2012;34:646-65

- Pasmathur Raju RH, Rani TPR, Priya AS. Canine Impactionssurgical and orthodontic considerations. International Journal of Dental Clinics. 2011;3(3).
- Chaushu S, Bongart M, Aksoy A, Ben-Bassat Y, Becker A. Buccal ectopia of maxillary canines with no crowding. Am J Orthod Dentofacial Orthop. 2009 Aug;136(2):218-23.
- Jackson KS, Rogers DR, Park JH. Nonextraction Treatment of the Labially Displaced Maxillary Canine. Int J Orthod Milwaukee. 2011;22(1):23-9.
- Kiekens RM, Maltha JC, van 't Hof MA, Straatman H, Kuijpers-Jagtman AM. Panel perception of change in facial aesthetics following orthodontic treatment in adolescents. Eur J Orthod. 2008 Apr;30(2):141-6.

- Naveen Kumar B, Ashok Mohapatra, Ramesh N, Ravishankar TL. Prevalance of malocclusion and orthodontic treatment need among 12-15 years old school children in Davangere, Karnataka, India. Pak Oral Dental J. 2010;30(1):181-5.
- 11. Hedayati Z, Fattahi HR, Jahromi SB. The use of index of orthodontic treatment need in an Iranian population. J Indian Soc Pedod Prev Dent 2007:10-14.
- 12. Hassan AH. Orthodontic treatment needs in the Western region of Saudi Arabia: a research report. Head Face Med. 2006 Jan 18;2:2.
- Dias PF, Gleiser R. Orthodontic treatment need in a group of 9-12-year-old Brazilian schoolchildren. Braz Oral Res 2009;23(2):182-9.
- Džemidžić V, Tiro A, Redžepagić-Vražalica L, Nakaš E. The Need for Orthodontic Treatment Among 12 -14 Years Old Bosnian Schoolchildren. Acta Stomatol Croat. 2012;46(2):105-10.
- Naeem S, Asad S, Saqib S, Hamid MW. Orthodontic treatment need at de,montmorency college of dentistry Lahore using the Aesthetic Component of IOTN index. Pak Oral Dental J. 2008;28(1):83-6.
- Zahid S, Bashir U, Arshad N, Kaleem OH, Hasan R, Iftikhar A, Shah AM. Orthodontic treatment need in 13-30 years patients by using the Index of Orthodontic Treatment Need. Pak Oral Dental J. 2010 30(1):108-14.
- 17. Uçüncü N, Ertugay E. The use of the Index of Orthodontic Treatment need (IOTN) in a school population and referred population. J Orthod. 2001 Mar;28(1):45-52.
- Soni S, Aggarwal P, Dua VS. The Use of Index of Orthodontic Treatment Need (IOTN) in Indian Children with Special Needs. International Journal of Contemporary Dentistry 2011;2(3):72-9.
- Shrestha S, Shrestha RM. Index of Orthodontic Treatment Need in a referred Nepalese population. Orthod J Nepal 2012;2(1):9-15.
- Otuyemi OD ,Ugboko VI, Adekoya-Safowara CA, Ndukwe KC. Unmet orthodontic treatment need in rural Nigerian adolescents, Community Dentistry and Oral Epidemiology 1997;25:363-66.

# How to cite this article?

Gul P, Shah SS, Hussain T. Aesthetic Treatment Needs for Buccally Displaced Canines in Orthodontics . J Rehman Coll Dent 2022; 3(2):2-5

# **Authors Contributions**

- 1.Palwasha Gul- Data collection and analysis
- 2. Syed Suleman Shah- Study design and Article writing
- 3. Tahira Hussain- Analysis and Proofreading